

SBDCs are hosted by leading universities, colleges, state economic development agencies and private partners, and funded in part by the United States Congress through a partnership with the U.S. Small Business Administration.

Business has changed dramatically since the creation of America's SBDCs, from the introduction of new technologies to the expansion of global trade.

America's SBDCs have been there throughout — helping small businesses succeed, and helping aspiring entrepreneurs achieve the American dream of owning their own business.

THERE ARE NEARLY

1,000

LOCAL CENTERS

providing no-cost business advising and low-cost training to new and existing businesses.



The nation's LARGEST,
PROVEN, COST EFFECTIVE
small business
assistance program.



LEARN MORE ABOUT HOW SBDCS HELP SMALL BUSINESSES START, GROW AND THRIVE.

www.AmericasSBDC.org



America's SBDC represents the nationwide network of Small Business Development Centers (SBDCs) – the most comprehensive small business assistance network in the United States and its territories.

America's SBDCs play a critical role in the health of small businesses: helping access capital, providing advice on regulations, preparing for changes in the economy. and technology, and responding when disaster strikes.



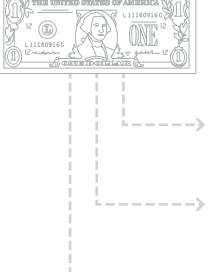
Small businesses are job creators and innovators. America's SBDCs are the nation's proven, cost-effective, and accredited infrastructure focused on small businesses.

From 2002-2013 SBDCs have helped create 750,000 jobs, \$67.5 billion in sales, and returned over \$5.4 billion in federal and state revenues.

America's SBDCs Latest Annual Results

America's SBDCs are the leaders in job creation and attributed measurable economic impacts.

> \$5.9 billion in financing



EVERY FEDERAL DOLLAR

\$2.01 Federal Revenue

\$2.88 State Revenue

\$47.98 in new capital

\$100,000 in capital every 8.9 minutes

RETURN ON INVESTMENT Cost vs. Revenue Generated by SBDCs



Federal Appropriation (fiscal 2017):

\$123.5 MILLION



Federal Revenues Generated:

\$249 MILLION

State Revenues Generated:

\$356 MILLION

+ JOBS + 93,471 new jobs created A new job every 5.6 minutes ↑ JOB GROWTH ↑ 15.3% 1.3% national average average **SBDC** client + CREATE NEW BUSINESSES + 60.7% 14,716 new businesses of pre-venture SBDC in-depth started by in-depth clients clients start between 2016-2017 new businesses

A new business every 35.7 minutes

+ SALES + \$7 **BILLION** in new sales

\$100,000 in new sales every 7.5 minutes

↑ SALES GROWTH ↑

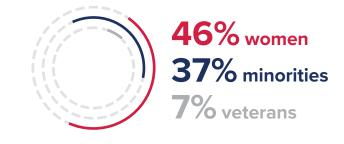
18.1%

average SBDC client annual sales growth

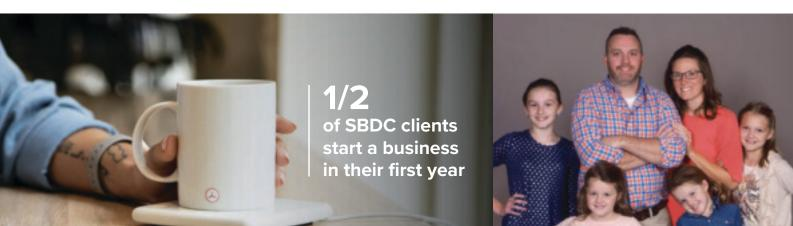
4.3X **GREATER** than the

national average

WOMEN, MINORITIES, VETERANS



Source of Statistics: The "Economic Impact of Small Business Development Center Counseling Activities in the United States: 2016-2017," by Professor James J. Chrisman of Mississippi State University



94% of SBDC clients recommend SBDC services



92% of SBDC clients find SBDC services beneficial



4.47 out of 5 stars: average SBDC rating by clients